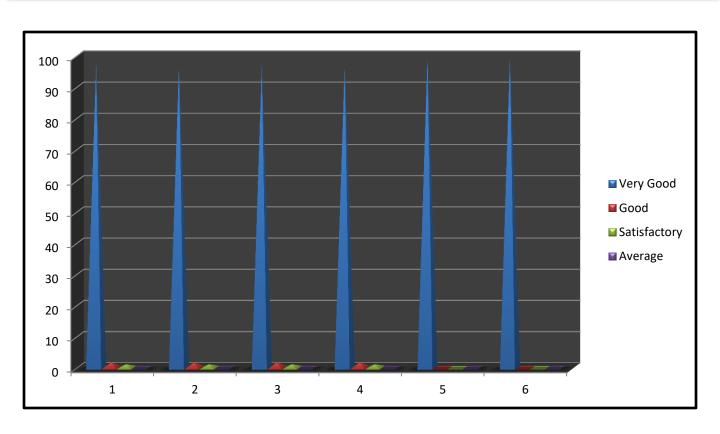
Feedback Analysis 2018-2019

STUDENTS' FEEDBACK ON COURSES Feedback by Final Year Students of Arts

Academic Year: 2018-2019

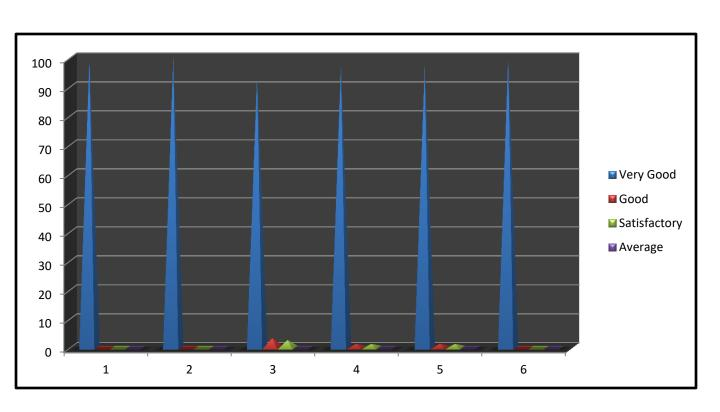
Sr.	Parameters	Total			(rading	options			
No.		Responses	Very G	ood	Good	l	Satisfacto	ory	Averag	ge
			Number	%	Number	%	Number	%	Number	%
1.	Depth of course content	175	170	97.14	3	1.71	2	1.14	00	00
2.	Course coverage	175	170	97.14	3	1.71	2	1.14	00	00
3.	Relevance to real life situations	175	170	97.14	3	1.71	2	1.14	00	00
4.	Learning value	175	170	97.14	3	1.71	2	1.14	00	00
5.	Clarity and applicability of textual reading material	175	175	100	0	0	0	00	00	00
6.	Availability of relevant source material from the library	175	175	100	0	0	0	00	00	00



STUDENTS' FEEDBACK ON COURSES Feedback by Final Year Students of Commerce

Academic Year: 2018-2019

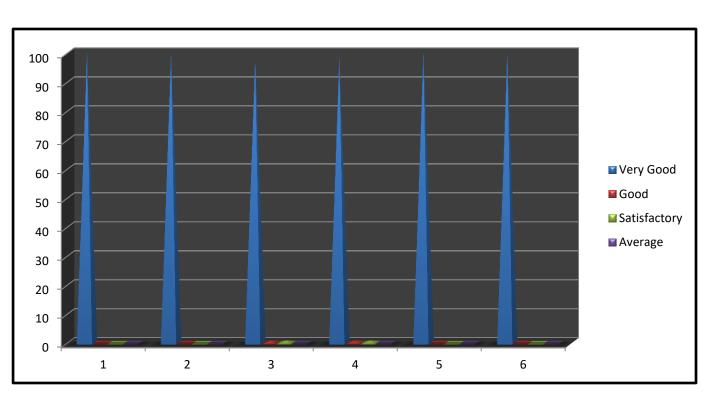
Sr.	Parameters	Total			(rading	options			
No.		Responses	Very G	ood	Good	l	Satisfacto	ory	Averag	ge
			Number	%	Number	%	Number	%	Number	%
1.	Depth of course content	149	149	100	00	00	00	00	00	00
2.	Course coverage	149	149	100	00	00	00	00	00	00
3.	Relevance to real life situations	149	140	93.95	05	03.35	04	02.68	00	00
4.	Learning value	149	145	97.31	02	01.34	02	01.34	00	00
5.	Clarity and applicability of textual reading material	149	145	97.31	02	01.34	02	01.34	00	00
6.	Availability of relevant source material from the library	149	149	100	00	00	00	00	00	00



STUDENTS' FEEDBACK ON COURSES Feedback by Final Year Students of Science

Academic Year: 2018-2019

Sr.	Parameters	Total			(Grading	options			
No.		Responses	Very G	ood	Good	i	Satisfact	ory	Averag	ge
			Number	%	Number	%	Number	%	Number	%
1.	Depth of course content	274	274	100	00	00	00	00	00	00
2.	Course coverage	274	274	100	00	00	00	00	00	00
3.	Relevance to real life situations	274	270	98.54	02	0.73	02	0.73	00	00
4.	Learning value	274	270	98.54	02	0.73	02	0.73	00	00
5.	Clarity and applicability of textual reading material	274	274	100	00	00	00	00	00	00
6.	Availability of relevant source material from the library	274	274	100	00	00	00	00	00	00



STUDENTS' FEEDBACK ON TEACHERS

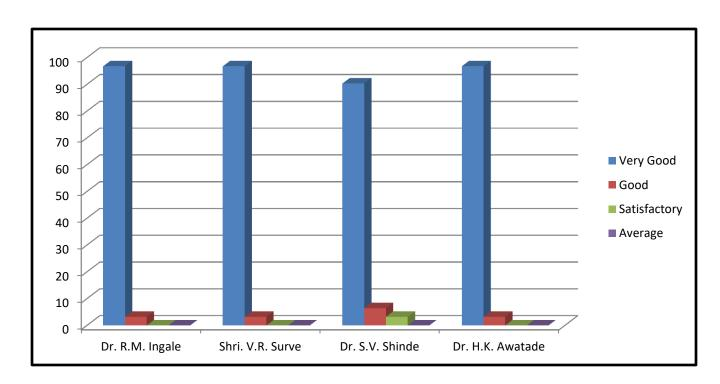
(Depth of Knowledge, Teaching Quality, Punctuality and Overall Impact)

Feedback by Final Year Students of Arts (Humanities)

Academic Year: 2018-2019

1. Department: English and Linguistics

Sr.	Name of the	Total		Grading options							
No.	Teacher	Responses	Very Go Number	ood %	Good Number	1 %	Satisfacto Number	ory %	Avera; Number	ge %	
1.	Dr. R.M. Ingale	31	30	96.77	01	03.22	00	00	00	00	
2.	Shri. V.R. Surve	31	30	96.77	01	03.22	00	00	00	00	
3.	Dr. S.V. Shinde	31	28	90.32	02	6.45	01	03.22	00	00	
4.	Dr. H.K. Awatade	31	30	96.77	01	03.22	00	00	00	00	



STUDENTS' FEEDBACK ON TEACHERS

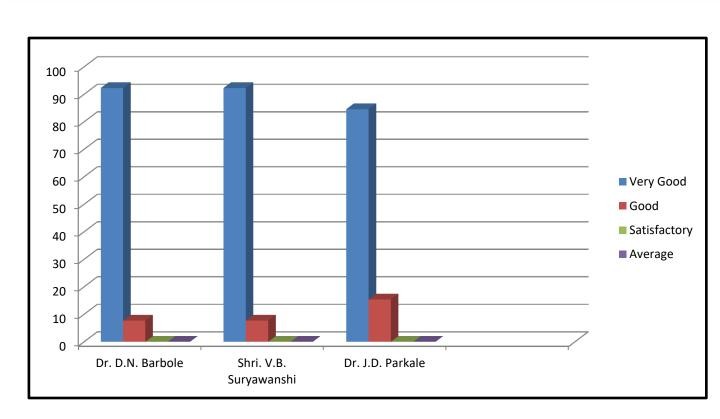
(Depth of Knowledge, Teaching Quality, Punctuality and Overall Impact)

Feedback by Final Year Students of Arts (Humanities)

Academic Year: 2018-2019

2. Department: Marathi

Sr.	Name of the	Total			(Grading (options			
No.	Teacher	Responses .	Very Go		Good		Satisfacto	_	Averag	
			Number	%	Number	%	Number	%	Number	%
1.	Dr. D.N. Barbole	13	12	92.30	01	07.69	00	00	00	00
2.	Shri. V.B. Suryawanshi	13	12	92.30	01	07.69	00	00	00	00
3.	Dr. J.D. <u>Parkale</u>	13	11	84.61	02	15.38	00	00	00	00



STUDENTS' FEEDBACK ON TEACHERS

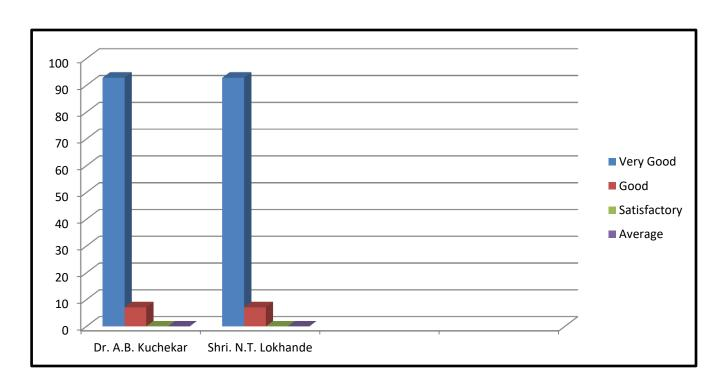
(Depth of Knowledge, Teaching Quality, Punctuality and Overall Impact)

Feedback by Final Year Students of Arts (Humanities)

Academic Year: 2018-2019

Department: Hindi

Sr.	Name of the	Total			(Grading	options			
No.	Teacher	Responses	Very Go Number	ood %	Good Number	l %	Satisfacto Number	ory %	Avera Number	ge %
1.	Dr. A.B. Kuchekar	14	13	92.85	01	07.15	00	00	00	00
2.	Shri. N.T. Lokhande	14	13	92.85	01	07.15	00	00	00	00



STUDENTS' FEEDBACK ON TEACHERS

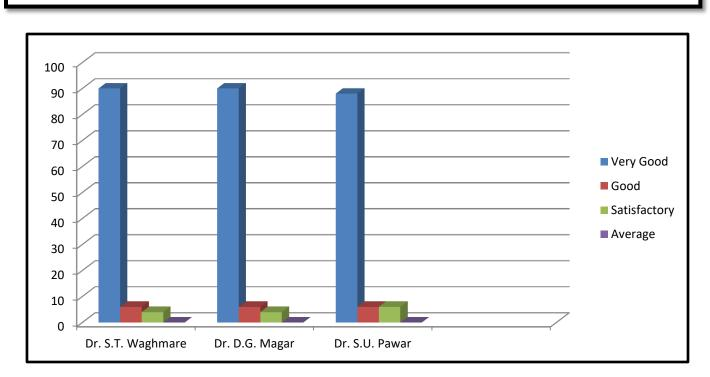
(Depth of Knowledge, Teaching Quality, Punctuality and Overall Impact)

Feedback by Final Year Students of Arts (Humanities)

Academic Year: 2018-2019

Department: History

Sr.	Name of the	Total			(3rading	options			
No.	Teacher	Responses	Very Go	ood	Good	i	Satisfact	ory	Avera	ge
			Number	%	Number	%	Number	%	Number	%
1.	Dr. S.T. Waghmare	50	45	90.00	03	06.00	02	04.00	00	00
2.	Dr. D.G. Magar	50	45	90.00	03	06.00	02	04.00	00	00
3.	Dr. S.U. <u>Pawar</u>	50	44	88.00	03	06.00	03	06.00	00	00



STUDENTS' FEEDBACK ON TEACHERS

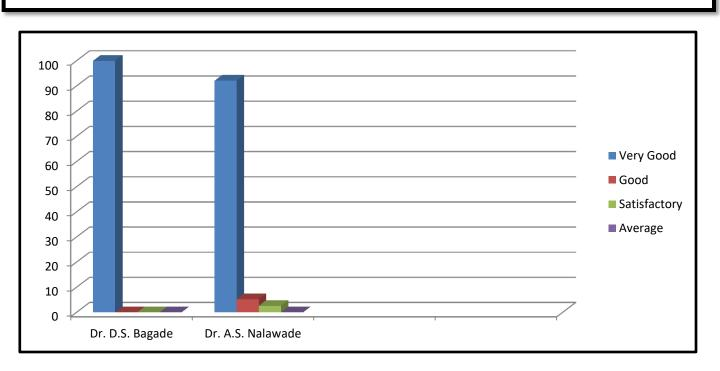
(Depth of Knowledge, Teaching Quality, Punctuality and Overall Impact)

Feedback by Final Year Students of Arts (Humanities)

Academic Year: 2018-2019

Department: Economics

Sr.	Name of the	Total	_		(Grading o	options			
No.	Teacher	Responses	Very Go Number	ood %	Good Number	d %	Satisfacto Number	ory %	Averag Number	ge %
1.	Dr. D.S. Bagade	38	38	100	00	00	00	00	00	00
2.	Dr. A.S. <u>Nalawade</u>	38	35	92.10	02	05.26	01	02.63	00	00



STUDENTS' FEEDBACK ON TEACHERS

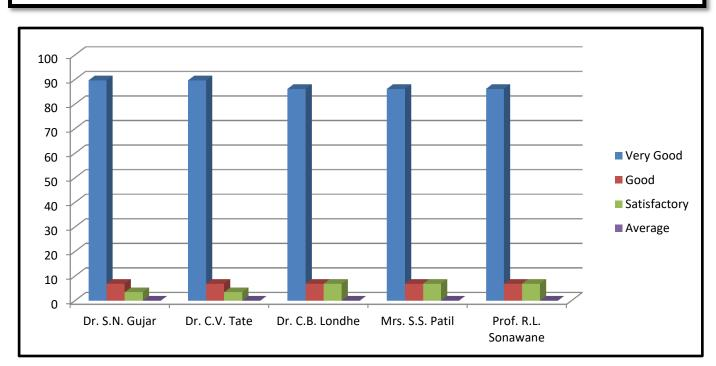
(Depth of Knowledge, Teaching Quality, Punctuality and Overall Impact)

Feedback by Final Year Students of Arts (Humanities)

Academic Year: 2018-2019

Department: Geography

Sr.	Name of the	Total			C	Grading	options			
No.	Teacher	Responses	Very Go	ood	Good	i	Satisfacto	ory	Avera	ge
		•	Number	%	Number	%	Number	%	Number	%
1.	Dr. S.N. Gujar	29	26	89.65	02	06.89	01	03.44	0	0
2.	Dr. C.V. Tate	29	26	89.65	02	06.89	01	03.44	0	0
3.	Dr. C.B. Londhe	29	25	86.20	02	06.89	02	06.89	0	0
4.	Mrs. S.S. Patil	29	25	86.20	02	06.89	02	06.89	0	0
5.	Prof. R.L. Sonawane	29	25	86.20	02	06.89	02	06.89	0	0



STUDENTS' FEEDBACK ON TEACHERS

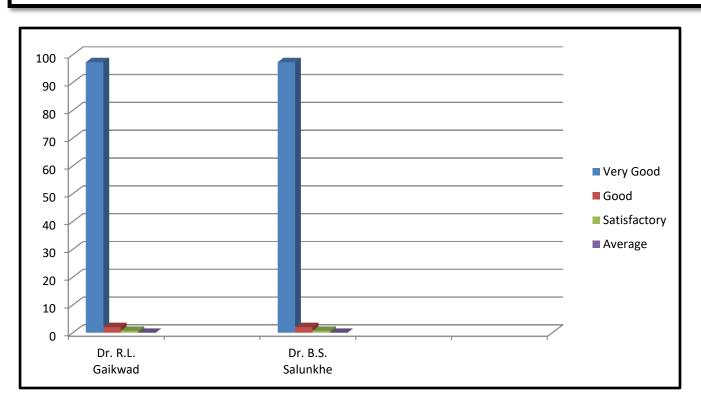
(Depth of Knowledge, Teaching Quality, Punctuality and Overall Impact)

Feedback by Final Year Students of Commerce

Academic Year: 2018-2019

Faculty: Commerce and Management Department : Commerce

Sr.	Name of the	Total			(3rading	options			
No.	Teacher	Responses	Very G	ood %	Good Number	l %	Satisfacto Number	ory %	Averaş Number	ge %
1.	Dr. R.L. <u>Gaikwad</u>	149	145	97.31	03	02.01	01	0.67	00	00
2.	Dr. B.S. Salunkhe	149	145	97.31	03	02.01	01	0.67	00	00



STUDENTS' FEEDBACK ON TEACHERS

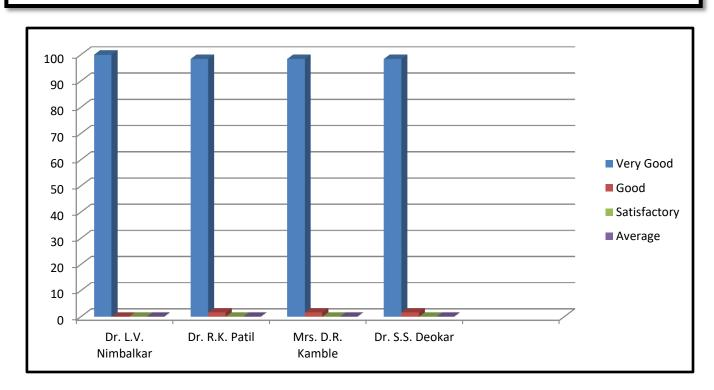
(Depth of Knowledge, Teaching Quality, Punctuality and Overall Impact)

Feedback by Final Year Students of Science

Academic Year: 2018-2019

Department: Chemistry

Sr.	Name of the	Total			(3rading	options			
No.	Teacher	Response	Very G		Good	i	Satisfacto	ory	Avera	ge
		S	Number	%	Number	%	Number	%	Number	%
1.	Dr. L.V. Nimbalkar	62	62	100	00	00	00	00	00	00
2.	Dr. R.K. Patil	62	61	98.38	01	01.61	00	00	00	00
3.	Mrs. D.R. Kamble	62	61	98.38	01	01.61	00	00	00	00
4.	Dr. S.S. <u>Deokar</u>	62	61	98.38	01	01.61	00	00	00	00



STUDENTS' FEEDBACK ON TEACHERS

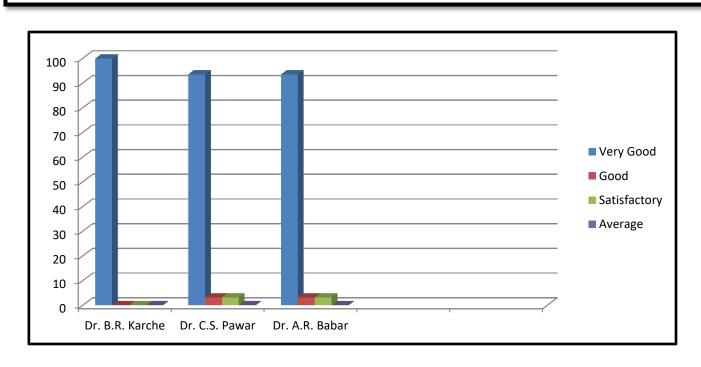
(Depth of Knowledge, Teaching Quality, Punctuality and Overall Impact)

Feedback by Final Year Students of Science

Academic Year: 2018-2019

Department: Physics

Sr.	Name of the	Total			(Grading	options			
No.	Teacher	Responses	Very Go		Good		Satisfact	ory	Averag	_
			Number	%	Number	%	Number	%	Number	%
1.	Dr. B.R. Karche	31	31	100	00	00	00	00	00	00
2.	Dr. C.S. Pawar	31	29	93.54	01	03.23	01	03.23	00	00
3.	Dr. A.R. Babar	31	29	93.54	01	03.23	01	03.23	00	00



STUDENTS' FEEDBACK ON TEACHERS

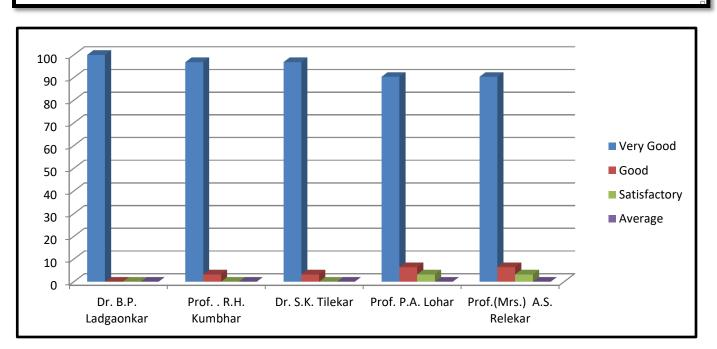
(Depth of Knowledge, Teaching Quality, Punctuality and Overall Impact)

Feedback by Final Year Students of Science

Academic Year: 2018-2019

Department: Electronics

Sr. No.	Name of the Teacher	Total			C	3rading	options	ons				
		Response s	Very Good		Good		Satisfactory		Average			
		3	Number	%	Number	%	Number	%	Number	%		
1.	Dr. B.P. Ladgaonkar	31	31	100	00	00	00	00	00	00		
2.	Prof R.H. Kumbhar	31	30	96.77	01	03.22	00	00	00	00		
3.	Dr. S.K. Tilekar	31	30	96.77	01	03.22	00	00	00	00		
4.	Prof. P.A. Lohar	31	28	90.32	02	06.46	01	03.22	00	00		
5.	Prof.(Mrs.) A.S. Relekar	31	28	90.32	02	06.46	01	03.22	00	00		



STUDENTS' FEEDBACK ON TEACHERS

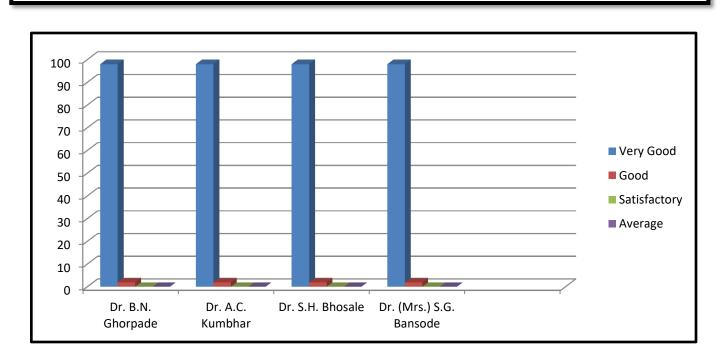
(Depth of Knowledge, Teaching Quality, Punctuality and Overall Impact)

Feedback by Final Year Students of Science

Academic Year: 2018-2019

Department: Zoology

Sr. No.	Name of the Teacher	Total			(Grading	options			
		Responses	Very Good		Good		Satisfactory		Average	
			Number	%	Number	%	Number	%	Number	%
1.	Dr. B.N. Ghorpade	51	50	98.03	01	01.97	00	00	00	00
2.	Dr. A.C. Kumbhar	51	50	98.03	01	01.97	00	00	00	00
3.	Dr. S.H. Bhosale	51	50	98.03	01	01.97	00	00	00	00
4.	Dr. (Mrs.) S.G. Bansode	51	50	98.03	01	01.97	00	00	00	00



STUDENTS' FEEDBACK ON TEACHERS

(Depth of Knowledge, Teaching Quality, Punctuality and Overall Impact)

Feedback by Final Year Students of Science

Academic Year: 2018-2019

Department: Botany

Sr. No.	Name of the Teacher	Total			(Grading (options			
		Responses	Very Good		Good	d	Satisfacto	ory	Averag	ge
		1	Number	%	Number	%	Number	%	Number	%
1.	Shri. R.L. Savalajkar	71	68	95.77	02	02.81	01	01.40	00	00
2.	Shri. S.U. Shinde	71	65	91.54	04	05.63	02	02.81	00	00
3.	Mrs. S.M. Satpute	71	65	91.54	04	05.63	02	02.81	00	00

